

## **hBCMA**

**Nomenclature** C57BL/6Smoc-*Tnfrsf17*<sup>em1(hBCMA)Smoc</sup>

**Cat. NO.** NM-HU-200228

**Strain State** Repository Live

## **Gene Summary**

Gene Symbol Tnfrsf17	Synonyms	BCM; BCMA; Tnfrsf13; Tnfrsf13a
	NCBI ID	<u>21935</u>
	MGI ID	<u>1343050</u>
	Ensembl ID	ENSMUSG00000022496
	Human Ortholog	TNFRSF17

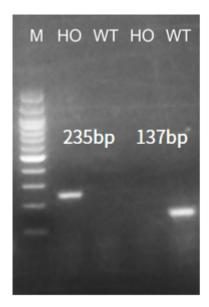
## **Model Description**

The endogenous mice Bcma gene was replaced by human BCMA gene.

\*Literature published using this strain should indicate: hBCMA mice (Cat. NO. NM-HU-200228) were purchased from Shanghai Model Organisms Center, Inc..

## **Validation Data**








Fig1. Detection of BCMA expression in large Intestine by RT-PCR.

Wild type: only one band at 137 bp with primers F1/R1(mBcma);

Homozygous: only one band at 235 bp with primers F2/R2(hBCMA);

Abbr. M, DNA marker; HO, homozygous; WT, wild type.

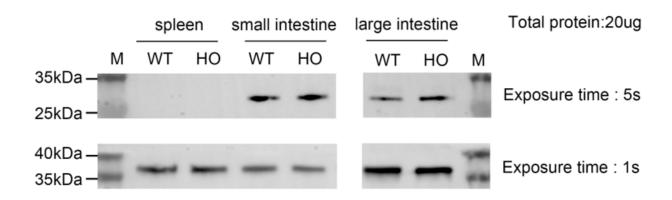


Fig2. Expression characterization of hBCMA in spleen, small intestine and large intestine in homozygous hBCMA mice by western blot.

Note: The anti-human BCMA antibody cross-reacted with mouse BCMA.